





ARCHITECTURAL SLIDING DOOR

Designed with strength and high performance in mind, the CityView^M Architectural Sliding Door is the perfect solution for high-rise buildings, and architectural applications. The system is capable of extra-large door panels and offers a range of hardware options to suit both project quantity jobs or the highest quality statement pieces for architectural designs.

A major benefit of the system is the variety of sill options including a standard subsill-draining sill, and a flush disability sill that can be self-draining or used in an architecturally designed flat transition sump. You also have the option of a window transom sill, allowing sliding doors and windows to match each other perfectly and a high performance sill for large water performance.

www.darleycityview.com.au

Architectural Sliding Door: Technical Specifications

Design features

Maximum door panel height*	3,200mm
Maximum door panel width*	1,500mm
Maximum weight per door panel	200kg
Glass thickness	6mm - 30mm
Acoustic performance	Rw 35 with 10.38mm
U-value	3.1 - 6.2
BAL fire rating	BAL40 with no fly screens

^{*}See strength charts available in technical manual.

Options

Premium hardware options available
Range of roller options
Corner door options available
Range of sill options and drainage options available including a flush disability access sill
Range of interlocks for different strength and aesthetic requirements
Plant on flyscreen track
Slider with built-in flyscreen track possible in stacker framing

Architectural Sliding Door: Standard Configurations



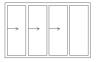


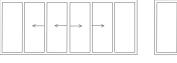


F - S - S - F

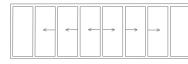


S - S - F S - S - S - F





F-S-S-S-F



F-S-S-S-S-S-F



22 450	1,600	2,800
	,	2,000
300	1,800	4,500
7 420	1,487	2,300
3 700	1,890	2,700
3 600	1,890	2,700
1	17 420 13 700	17 420 1,487 13 700 1,890

	Test Report No.	Rating
BAL Fire Rating	FRT210418	BAL40 with no fly screens
Acoustic	4258-2	Rw 35 with 10.38mm

^{*}Refer to Technical Manual for further details.



SYDNEY HEAD OFFICE

8 Tyrone Place, Erskine Park NSW 2759 Tel: (02) 8887 2888 Fax: (02) 9834 3244 Email: sales@darleyaluminium.com.au

MELBOU/RNE

10 Bridge Road, Keysborough VIC 3173 Tel: (03) 9238 3888 Fax: (03) 9768 7288 Email: salesvic@darleyaluminium.com.au

BRISBANE

29 Access Avenue, Yatala QLD 4207 Tel: (07) 3287 1888 Fax: (07) 3287 2088 Email: salesqld@darleyaluminium.com.au

PERTH

36 Armstrong Road, Hope Valley WA 6165 Tel: (08) 9437 2999 Fax: (08) 9437 1024 Email:saleswa@darleyaluminium.com.au

Contact your local fabricator:







